# Outline of Consolidated Financial Results for the 1st Quarter Ended June 30, 2015

August 7, 2015 NIPPON SHINYAKU CO., LTD.





## Operating Results

	1QFY2014		1QFY	2015	YoY Change		
	Results	Ratio	Results	Ratio	Amt chg	%	
Net sales	17,939	100.0%	19,260	100.0%	1,321	7.4%	
Operating income	814	4.5%	636	3.3%	-177	-21.8%	
Ordinary income	1,030	5.7%	888	4.6%	-142	-13.8%	
Net income attributable to owners of the parent	692	3.9%	609	3.2%	-82	-12.0%	



# Segmental Review - Pharmaceuticals —

(Million yen)

	1QFY2014		1QFY	2015	YoY Change	
	Results	Ratio	Results	Ratio	Amt chg	%
Ethical drugs	14,324	99.2%	15,350	97.1%	1,025	7.2%
Revenues from the licensing of industrial property rights	7	0.0%	7	0.1%	0	3.6%
Others	111	0.8%	443	2.8%	331	296.4%
Net sales for the Quarter	14,444	100.0%	15,802	100.0%	1,358	9.4%

Others: API and Contract manufacturing business

#### Increase in sales:

- Zalutia ( +668 Million yen , +134.4% )

   (urinary disorder caused by benign prostatic hyperplasia)
- Tramal Onetram

( +533 Million yen, +101.5% ) ( cancer pain and chronic pain)

Vidaza ( +460 Million yen, +19.1% )
 ( myelodysplastic sydrome )

etc.

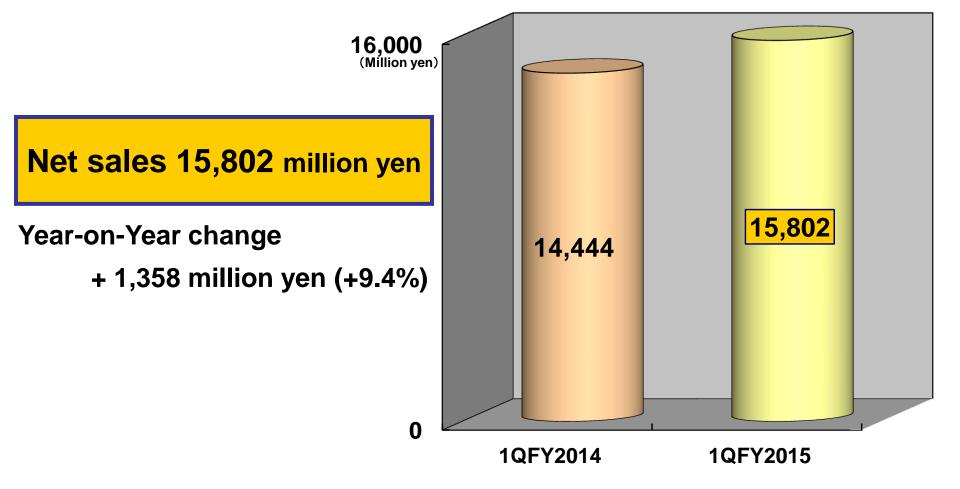
#### Decrease in sales:

- Eviprostat ( -348 Million yen, -24.6% )
   ( prostatic hypertrophy)
- GaslonN (-148Million yen, -16.0%)
  (gastric ulcer, gastitis)

etc.



# Segmental Review - Pharmaceuticals -



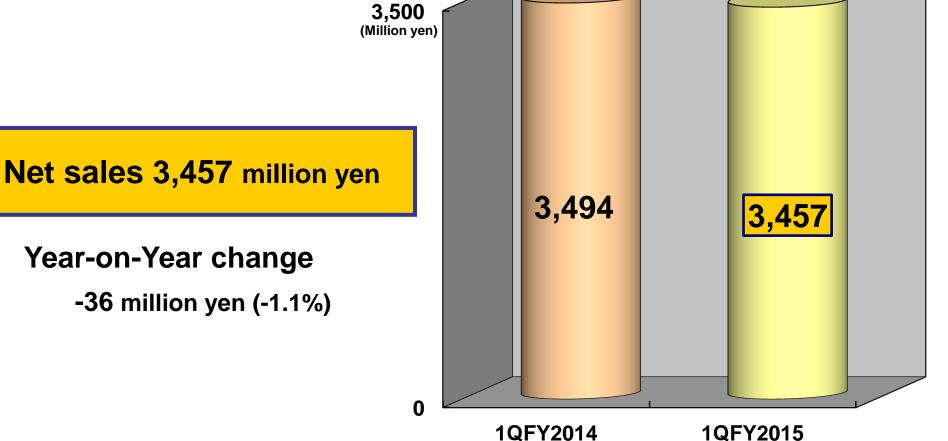


# Segmental Review Functional Food —

	1QFY2014		1QFY	<b>′</b> 2015	YoY Change	
	Results	Ratio	Results	Ratio	Amt chg	%
Health food ingredients	182	5.2%	191	5.5%	8	4.8%
Preservatives	439	12.6%	427	12.4%	-12	-2.8%
Protein preparations	1,873	53.6%	1,866	54.0%	-6	-0.3%
Nutritional ingredients	606	17.4%	630	18.2%	23	3.9%
Others	392	11.2%	341	9.9%	-50	-13.0%
Net sales for the Quarter	3,494	100.0%	3,457	100.0%	-36	-1.1%



# Segmental Review Functional Food —





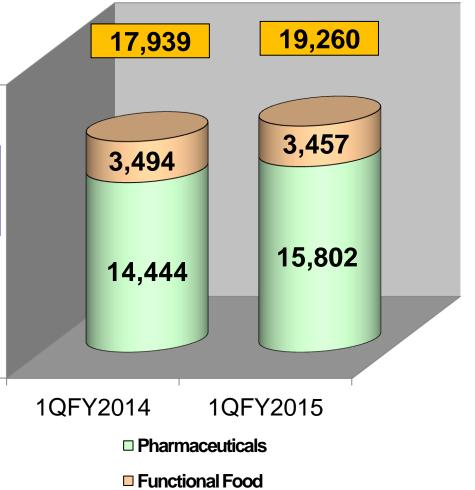
### **Net Sales**



0

Net sales 19,260 million yen

Year-on-Year change +1,321 million yen ( +7.4% )





## **Consolidated Statements of Income** for the Quarter

	1QFY	<b>′</b> 2014	1QFY	2015	YoY Change	
	Results	Ratio	Results	Ratio	Amt chg	%
Revenue						
Net sales	17,939	100.0%	19,260	100.0%	1,321	7.4%
Pharmaceuticals	14,444	80.5%	15,802	82.0%	1,358	9.4%
Functional Food	3,494	19.5%	3,457	18.0%	-36	-1.1%
Operating expenses	17,124	95.5%	18,623	96.7%	1,499	8.8%
Cost of sales	9,513	53.0%	10,422	54.1%	908	
SG&A expenses	5,405	30.2%	5,610	29.1%	205	
R&D expenses	2,206	12.3%	2,591	13.5%	385	
Operating income	814	4.5%	636	3.3%	-177	-21.8%



## Consolidated Statements of Income for the Quarter

	1QFY2014		1QFY	<b>2015</b>	YoY Change	
	Results	Ratio	Results	Ratio	Amt chg	%
Operating income	814	4.5%	636	3.3%	-177	-21.8%
Non-operating income	302	1.7%	354	1.8%	51	17.1%
Non-operating expenses	87	0.5%	103	0.5%	16	18.8%
Ordinary income	1,030	5.7%	888	4.6%	-142	-13.8%
Income taxes	337	1.9%	278	1.4%	-59	-17.6%
Net income attributable to owners of the parent	692	3.9%	609	3.2%	-82	-12.0%

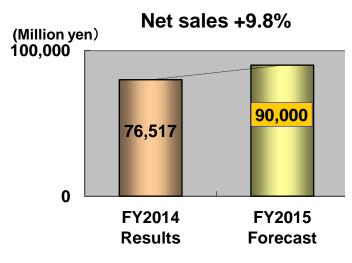


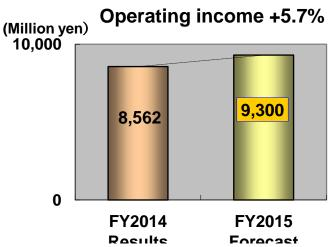
## Consolidated Balance Sheet for the Quarter

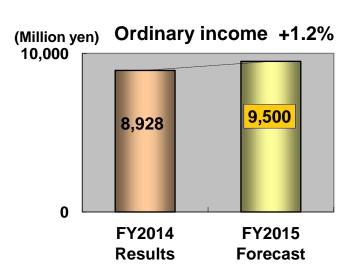
	FY2014	FY2015	YoY Change		FY2014	FY2015	YoY Change
	4Q	1Q	Amt chg		4Q	1Q	Amt chg
Assets	129,757	130,705	947	Liabilities	28,550	28,530	-19
(Current assets)	80,422	80,012	-410	(Current liabilities)	17,770	17,519	-251
(Fixed assets)	49,334	50,693	1,358	(Long-term liabilities)	10,779	11,010	231
				Net assets	101,207	102,175	967
Total Assets	129,757	130,705	947	Total liabilities and net assets	129,757	130,705	947

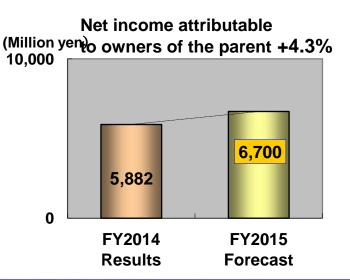


## **Business Forecast**for the Year Ending March 31,2016









### Status of Development Pipeline



## **R&D Pipeline(Domestic)**

Code No.							
(Generic name) <origin></origin>	Application type	Indications	Stage	FY2013	FY2014	FY2015	FY2016
GA101 (obinutuzumab)	NME	indolent non-Hodgkin's lymphoma	РШ				
<in-license></in-license>	TWILE	aggressive non-Hodgkin's lymphoma	·	РШ			
		pulmonary arterial	Preparation			NIDA	
		hypertension	For NDA	PΙ		NDA Filing	
NS-304 (selexipag)	NME	chronic thromboembolic	РΠ				
<in-house></in-house>	INIVIL	pulmonary hypertension	1 11	PΙ			
		arteriosclerosis obliterans	РΙ				
		arteriosolerosis obiliteraris	1 11	PI			
NS-141	N IN ACT	pruritus associated with	Вπ				
<in-house></in-house>	NME	cutaneous disease	PΠ	РΙ			
NS-986	NME	nocturia	РΙ	PIIa 💂		PIb ——	
<in-license></in-license>	INIVIL	Hocturia	1 11				
NS-065/			Preparation				
NCNP-01 <in-house></in-house>	NME	duchenne muscular dystropy	For P II			РП	
NS-580	NME	endometriosis	ΡΙ		PI		
<in-house></in-house>	1 4141	3.133.1104.10010	, ,				



## **R&D Pipeline (Overseas)**

Code No. (Generic name) <origin></origin>	Application type	Indications	Stage	FY2013	FY2014	FY2015	FY2016
NS-304 (selexipag)	I  \ \ /  <b>⊢</b>	pulmonary arterial	US/EU	Actelion	NDA		
<in-house></in-house>	TAIVILE	hypertension	NDA Filing	РШ	Filing		
prulifloxacin	N IN 41		China	Lee's Pharn	na	NDA	
<in-house></in-house>	NME	bacterial infections	РШ	РШ		Filing	
NS-018			US				
<in-house></in-house>	NME	myelofibrosis	PI/I	PI/I			



### Safe Harbor Statement

- Materials and information provided during this presentation may contain so-called "forward-looking statements." These statements are based on current expectations, forecasts and assumptions that are subject to risks and uncertainties which could causeactual outcomes and results to differ materially from these statements.
- Risks and uncertainties include general industry and market conditions, and general domestic and
  international economic conditions such as interest rate and currency exchange fluctuations. Risks and
  uncertainties particularly apply with respect to product-related forward-looking statements. Product risks
  and uncertainties include, but are not limited to, technological advances and patents attained by
  competitors; challenges inherent in new product development, including completion or failure of clinical
  trials; claims and concerns about product safety and efficacy; regulatory agency's examination, obtaining
  regulatory approvals; domestic and foreign social security reforms; trends toward healthcare cost
  containment; and governmental laws and regulations affecting domestic and foreign operations.
- Also, for products that are approved, there are manufacturing and marketing risks and uncertainties, which
  include, but are not limited to, inability to build production capacity to meet demand, unavailability of raw
  materials, and competition with others.
- The Company disclaims any intention or obligation to update or revise any forward-looking statements whether as a result of new information, future events or otherwise.
- This English presentation was translated from the original Japanese version.
   In the event of any inconsistency between the statements in the two versions, the statements in the Japanese version shall prevail.